

### THE REAL ESTATE COUNCIL 2020 ANNUAL REPORT



TREC's mission is to cultivate relationships in the commercial real estate industry to catalyze community investment, influence policy, propel careers, and develop the leaders of tomorrow.

We believe relationships are the lifeblood of career success, civic responsibility, and community investment.

RECOUNCIL.COM • 214.692.3600 PHONE 3100 MCKINNON STREET NO. 1150 DALLAS, TX 75201 0 @trecdallas • **f** in The Real Estate Council



### From the Desk of the Chairman



Bill Cawley 2020 Chairman Cawley Partners I did not want to be the chairman that canceled FightNight.

In March 2020, as the coronavirus pandemic exploded worldwide and created a new way of life that included working from home, staying six feet away from friends and loved ones, and wearing a mask when we ventured out into the world, I maintained hope that by the end of April we could once again gather at the Hilton Anatole for a night of boxing, philanthropy, and real estate revelry.

Oh, how wrong I was. Though we explored moving FightNight to the fall, it quickly became clear that not only would we have to cancel our annual 1,200-guest black-tie soiree, we could not hold another major TREC event in person for the rest of the year.

I thought I had let our members down. After all, everyone looks forward to FightNight. It is always a magical evening, and chair Holt Lunsford and his sons Holden, Hutton, and Hayden were planning a truly memorable event in celebration of The Real Estate Council's 30th anniversary.

Fortunately, I did not have much time to dwell on it. Pandemic or not, there was so much work ahead of us. Luckily, our generous, talented, and intrepid members rose to the occasion.

With the world upended by the "new normal" that the pandemic created, as well as the turmoil our country faced following the death of George Floyd, we spent the rest of the year reflecting on the role our organization should have within the broader Dallas community.

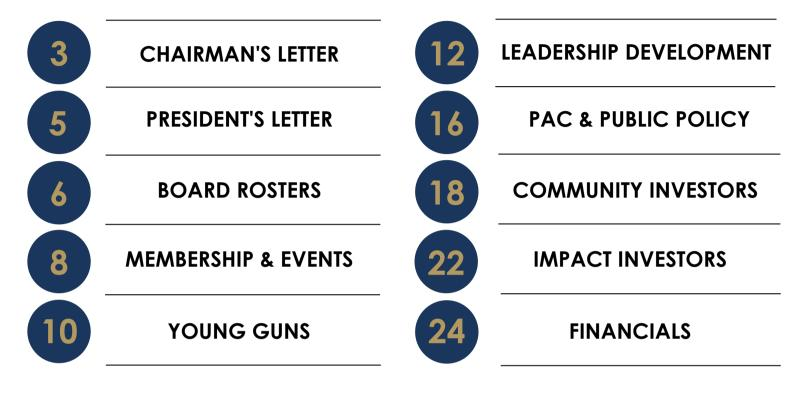
We reaffirmed our commitment to the diverse communities our organization has supported throughout its history, extending our Dallas Catalyst Project initiative and beginning in earnest our Dallas Collaborative for Equitable Development partnership in the Forest District, The Bottom, and West Dallas-Census Tract 205. We formed a new committee that has met monthly to explore ways we could imagine a more diverse, equitable, and inclusive future for TREC and the commercial real estate industry. We also united TREC Foundation and TREC Community Fund as TREC Community Investors to better serve our neighbors, nonprofit peers, and aspiring developers and real estate entrepreneurs throughout the city.

While we worked through these complex issues, the rest of our organization carried on. We held meetings and educational events virtually, a result of our "new normal." We sought ways to engage with members displaced from their jobs due to the pandemic. Our mentorship and Associate Leadership Council participants completed their programs, with the latter spread over 16 months. Our Public Policy Committee and PAC members continued to advocate for our industry at City Hall and in Austin.

In a year that forced us to react to undeniable adversity, The Real Estate Council remained focused and proactive to position itself to continue serving our community for years to come. That is TREC's legacy over these last 30 years and our greatest strength for the future – not FightNight, but the dedication and resolve of our members and partners. That is what I will cherish most about serving as your chairman in 2020, and I look forward to standing beside you in the future as we continue to Build The City You've Imagined.

William R Curley

## Contents





Linda McMahon President & CEO Imcmahon@recouncil.com 214.580.1681

Summer Loveland Chief Financial Officer sloveland@recouncil.com 214.692.3603

Angela Bynum Leadership Development Manager abynum@recouncil.com 469.767.1764

Sean Daly Community Investment Coordinator sdaly@recouncil.com 214.220.1847

Christina Garcia Office Manager & Board Relations Manager cgarcia@recouncil.com 214.580.1671

**Lorri Kennedy** Public Policy & Programs Manager Ikennedy@recouncil.com 214.220.1844

> Maria Loza Administrative Assistant mloza@recouncil.com 214.580.1675

Kawanise Mims Community Investment Manager kmims@recouncil.com 214.692.3604 Felicia Pierson Senior Director of Community Investment fpierson@recouncil.com 214.692.3607

**Bill San Antonio** Marketing & Communications Manager bsanantonio@recouncil.com 214.220.1840

Amy Stovall Senior Director of Membership, Engagement, & Communications astovall@recouncil.com 214.692.3605

> **Celesstia Valdez** PRO Neighborhoods Coordinator cvaldez@recouncil.com 972.332.0495

Kristin Urías Event Experience Coordinator kurias@recouncil.com 972.332.0260

Nebiat Wodere Controller nwodere@recouncil.com 214.580.1674

Mekdes Yae Director of Accounting myohannes@recouncil.com 214.580.1678

4



### From the Desk of the President



Linda McMahon President, CEO The Real Estate Council Every year, no matter the state of the commercial real estate industry or the larger world around us, our members seem to find new ways to show us how amazing they are.

So it's no surprise to me that in a year like 2020, in which many of our hopes, dreams, and plans for the future were put on hold, our members came through for TREC, our community partners, and our city yet again. Amid a global pandemic that relegated us to countless Zoom video calls from our makeshift work-from-home offices, our members conducted 64 educational programs and events and 190-plus board, committee, and neighborhood meetings and working group sessions. More than 522 individuals served on a committee or board, and our members logged 7,885 touchpoints throughout the organization.

Perhaps most importantly, our members exceeded their commitments to our community partners and made substantial progress on our ongoing neighborhood revitalization initiatives, the Dallas Catalyst Project (DCP) and Dallas Collaborative for Equitable Development (DCED), as part of the newly formed TREC Community Investors and in support of our city's most underserved neighborhoods.

Working alongside our Dallas Catalyst Project partners at Cornerstone Baptist Church, the 2020 Associate Leadership Council class renovated a storefront in a shopping center on South Boulevard into the Southpoint Community Market, which offers access to healthy food options and low-cost household items while also creating jobs and an additional community meeting space in the Forest District. The market opened in June 2021 and joins Cornerstone Community Laundromat within the shopping center.

Our Young Guns members were also hard at work on their 2020 Dallas Catalyst Project partnership with St. Philip's School and Community Center. First announced during Casino Night, the project rehabilitated a St. Philip's-owned building into the WeCreation Innovation Center, which will serve as a meeting space and community hub for St. Philip's students, Forest District residents, and community organizations.

We also began mobilizing TREC members into volunteer real estate project teams to work alongside our DCED partners and put the equitable development plan we created in 2019 to practice. These teams joined St. Philip's, Cornerstone, Forest Forward, Builders of Hope CDC, and Golden S.E.E.D.S. Foundation to begin planning the DCED's most significant community-led real estate projects benefiting The Bottom, Forest District, and West Dallas-Census Tract 205 neighborhoods.

These are only a few of the highlights from our neighborhood revitalization efforts in the last year. Our members and partners are working incredibly hard on several other projects in various stages of development, and you will learn about them soon. But it is important to note that all of this work was done in conjunction with community partners who have boldly pursued dreams of better futures for their communities. We share these dreams and remain committed to their vision. It is beyond evident that our members feel this way, too.

I am incredibly grateful for the unwavering dedication that the individuals and companies that make up The Real Estate Council's membership have for our mission to utilize our relationships within the commercial real estate industry to catalyze investment in our city's underserved communities. It is because of this dedication – the intersection of talent and generosity, both of which our members have in spades – that this work can continue, that we may serve our neighbors as we have for more than 30 years, and that we may Build the City We've Imagined.

Sinda Mc Mahon

## 2020 Board Members

### LEGACY LEADERS

Chairman: Jim Knight, KFM Engineering & Design Linda McMahon, The Real Estate Council Sue M. Ansel, Gables Residential Jim Berry, Deloitte. Da Diane Butler, Butler Advisers Will Cureton, Richman Ascension Development Group, LLC Michael W. Dardick, Granite Properties David Deniger, Hyphen Solutions Tony Dona, Thackeray Partners

Chairman

Bill Cawley, Cawley Partners

Past Chairman

Jim Knight, KFM Engineering & Design

Chairman-Elect

Mike Ablon, PegasusAblon Properties

Treasurer

Steve Rado, EY

Secretary

Jonathan Vinson, Jackson Walker LLP

2020 ALC Class Chair

Matt Ballard, CBRE

2021 ALC Class Chair

Sarah Hinkley Kennington, Thirty-Four Commercial

Robert C. Feldman Mark D. Gibson, JLL Joe F. Griffith, JPMorgan David S. Gruber, MetroAmerican Developers, LLC Ran Holman, Newmark Group C Greg Kraus, Invesco Real Estate Holt Lunsford, Holt Lunsford Commercial Will G. Mundinger, II, WM2 Company, LLC Paul E. Rowsey, III Ken D. Sandstad, The Sandstad Group, LLC Frank B. Schubert, Expedition Capital Partners John F. Scovell, Woodbine Development Corporation Bill Sechrest, Calhoun, Bhella & Sechrest, LLP Jeff L. Swope, Champion Advisory Partners Ken H. Townsend, Boulevard Builders Michele Wheeler, Jackson-Shaw Todd A. Williams, Commit! Karl Zavitovsky

### EXECUTIVE COMMITTEE

#### FightNight Chair

Holt Lunsford, Holt Lunsford Commercial Holden Lunsford, Holt Lunsford Commercial Hayden Lunsford, Holt Lunsford Commercial Hutton Lunsford, Holt Lunsford Commercial **Giving Gala Chair** 

Melissa Eastman, Stewart Title **PAC Chair** Gerald Dunn, Benchmark Title **Membership Chair** Chad Schieber, The Beck Group **Programs Chair** Kim Butler, HALL Group Leadership Development Chair Karyn Martin, Interprise Design, INC. Public Policy Chair Kristian Teleki, Matthews Southwest TREC Community Fund Chair Jeff Kocher, NexBank Dallas Catalyst Project Chair Mike Geisler, Venture Commercial Real Estate, LLC Leadership Alumni Chair Anna Procter, Outside the Lines, INC. ALC Class Representative Meredith Quigley Rooker, OMNIPLAN Young Guns Chair

Erin Mullen, Bank of Texas

Katie Bloom, Goldman Sachs Brant Brown, Westmount Realty Capital, LLC Kevin Bryant, Crow Holdings Capital Partners, L.L.C. Mike Bryant, CBRE Tom Burns, Square Mile Capital Lucy P. Burns, Billingsley Company Mark Buskuhl, HKS Brian Cramer, Newland Communities Stephen Crosson, Integra Realty Resources Bill Dahlstrom, Jackson Walker L.L.P. James Dunn, ORIX Real Estate Americas Colin Fitzgibbons, Hunt Realty Investments, Inc. Gilbert Gerst, Bank of Texas

### TREC BOARD

Danny Hertel, KPMG Brent Houston, JPMorgan Darren James, KAI Enterprises Michael Krywucki, Munsch Hardt Kopf & Harr P.C. Beth Lambert, Cushman & Wakefield Jason McCann, Vari, LLC Chris McCluskey, VanTrust Real Estate Ron Miller, Invesco Real Estate Jeff Montgomery, Republic Title Trey Morsbach, JLL Jonathan Napper, Cushman & Wakefield Doug Nash, The Retail Connection Rick Perdue, Rosewood Property Company

Peter Read, DPR Construction, Inc. John Riggins, Talley Riggins Construction Group, LLC Jon Ruff, Spire Realty Group Dustin Schultz, Deloitte. Jason L. Signor, Caddis Healthcare Real Estate Katy Slade, Mintwood Real Estate Mary Stoner-Yost, Colliers International Tobin Swope, Winstead PC Yelda D. Tuz, Bank of America Merrill Lynch Ray Washburne, Charter Holdings Todd Watson, Hunt Realty Investments, Inc. Jonas Woods, Woods Capital Management, LLC Moody Younger, Younger Partners

### **Board Members**

#### TREC FOUNDATION BOARD

Chairman Mike Ablon, PegasusAblon Properties Secretary Tommy Mann, Winstead PC Treasurer Brian Heflin, PlainsCapital Bank Professional Services Chair Allison Hubbard, GFF Metrics Chair Blair Oden, CBRE Grants Chair Cathy Janke, Capital One Bank FightNight Chair Holt Lunsford, Holt Lunsford Commercial

Holden Lunsford, Holt Lunsford Commercial Hayden Lunsford, Holt Lunsford Commercial Hutton Lunsford, Holt Lunsford Commercial

**Giving Gala Chair** Melissa Eastman, Stewart Title **Dallas Catalyst Project Chair** Mike Geisler, Venture Commercial Real Estate **Fundraising Chair** Campbell Roche, JLL 2020 ALC Class Chair Matt Ballard, CBRE 2021 ALC Class Chair Sarah Hinkley Kennington, Thirty-Four Commercial ALC Class Representative Jaime Kelley, Invesco Real Estate Leadership Alumni Representative Jared Rooker, Prescient, Inc. Young Guns Representative Johnny Begzos, Republic Title Robert Acuna-Pilgrim, TBG Partners

Michael Blackwell, Mill Creek Residential Trust, LLC Tyler Berns, Birch Construction Shane M. Bowen, CIBC Mark Bulmash, Presidium Steve Dillon, Balfour Beatty Construction Michelle Greenstreet, MICLYN Consulting, LLC Marshall A. Hess, MHCI, LLC. Keenan Kolendo, Havnes and Boone, LLP Stephanie Laughlin, Jacob & Hefner Associates Lindsay Shae MeGee, Amegy Bank Brian Neitzel, Cawley Partners Sergio Reyes, US Bank Scott Rodgers, DuWest Realty Matthew Shem, Hill & Wilkinson Edward Spooner, Turner Construction Company Liz Trocchio Smith, The Trocchio Advantage LLC Jason Weeks, Brasfield & Gorrie, LLC Craig Wilson, Stream Realty Partners

### TREC COMMUNITY FUND BOARD

Chairman Jeff Kocher, NexBank Vice Chairman Denise Mason, BBVA Secretary Suzan Kedron, Jackson Walker LLP Treasurer Darcy Barnes, Bank of America Merrill Lynch Loan Committee Chair Diane Chavez, JPMorgan PRO Neighborhoods Real Estate Chair Aaron Echols, Frost Bank Professional Services Vice Chair Brice Hafner, Crow Holdings Capital Partners L.L.C. ALC Class Representative John Adolph, Winstead PC Leadership Alumni Representative Ware Smith, Frost Bank Young Guns Representative Zach Jacques, Independent Banking Group, LLC Chad Crozier, Independent Bank Brian Driesse, Trinsic Residential Group Dustin Dulin, JLL David Eseke, Cushman & Wakefield Jason Haun, ZOM Living Greg Kraus, Invesco Real Estate David Lynch, Wells Fargo Bank Katie Morrow, Texas Capital Bank Patrick Ramsier, Southside Bank Eliza Solender, Solender/Hall, Inc. Chase Stone, Cawley Partners Matt Wilson, The Retail Connection

#### TREC COMMUNITY FUND ADVISORY BOARD

Froswa Booker Drew, State Fair of Texas Tillie Borchers, Civitas Capital Troy Daniel, Thackeray Partners Derric Hicks, Prosperity Bank Roy Lopez, Federal Reserve Bank of Dallas JJ Ponce, Communities Foundation of Texas

### TREC PAC BOARD

Leadership Alumni Representative Elias Bahar, Balfour Beatty Construction Young Guns Representative Huntley Lewis, The NRP Group Heath Cheek, Bell Nunnally & Martin LLP Britton Church, JLB Partners David Davidson, Davidson Bogel Real Estate Matt Enzler, Trammell Crow Residential Roger Gault, Gault Company Ken Smith, Revitalize South Dallas Coalition Taylor Toynes, For Oak Cliff

Chairman Gerald Dunn, Benchmark Title Vice Chairman Kristian Teleki, Matthews Southwest Treasurer Steve Rado, EY Ex-Officio Bill Cawley, Cawley Partners ALC Class Representative Brian Mullen, Four Rivers Capital Matt Hudnall, Maynard Cooper & Gale Jim Koch, Pacheco Koch Dave Meyer, Grant Thornton Jon Napper, Courtland Group, LLC Jim Reynolds, Trinity Groves LLC Courtney Spellicy Robert Voelker Lee White, Kaizen Development Partners Manny Ybarra, Pillar Commercial

## Membership & Events

A TREC membership offers unparalleled access to the education, events, and connections designed to enrich commercial real estate careers, grow our industry, and make our city a more equitable place for all. Whether you are interested in market forecasts, regional policy issues, industry innovations, or what's shaping Dallas today, TREC has you covered.





### EDUCATIONAL PROGRAMS

Prior to the start of the pandemic, we hosted two educational programs in person, a Market Matters on repurposing existing buildings
(January 29) and a Speaker Series on the future of the 380 Corridor
(February 26). Subsequent events took place virtually, with topics including emerging transportation technology (August 25), a deep dive on Texas 2036 (October 21), and our annual capital markets update with Mark Gibson of JLL (November 5).









### **BY THE NUMBERS**

64

Number of programs and events hosted in 2020, both in-person and virtual

190+

Number of board, committee, and neighborhood meetings, and working group sessions

5222 TREC members served on a committee or board

**7,885** Total number of member touchpoints throughout the organization

### **Membership & Events**

On June 12, Richie Butler, senior pastor at United Methodist Church and senior managing director at Prescott Group, led a virtual discussion on the deep-rooted issues of racism and inequality in our country and how we can come together to heal our community.

COF UNIT

### TREC FORMS DIVERSITY, EQUITY, AND INCLUSION COMMITTEE

Following the death of George Floyd, nationwide protests reignited conversations about the lack of equality in our world. It became clear to us that we needed to do more to promote a diverse commercial real estate industry with equal opportunity for all. We began hosting regular meetings with industry leaders, led by Alex John Jr. of HKS Architects, to identify ways to encourage positive change in our commercial real estate community. Our goal is to introduce a series of initiatives in 2021 and beyond to broaden TREC's educational programming, leadership development programs, and community investment partnerships.

### DIVERSITY, EQUITY, AND INCLUSION STATEMENT

The Real Estate Council believes we must utilize diverse, equitable, and inclusive practices to enrich, transform, and Build the City We Imagine. We actively seek, without bias, to eliminate racism, prejudice, and discrimination of any form within the commercial real estate industry. We are committed to creating a diverse and inclusive culture as we focus on leadership development, public policy, and community investment.





### TRECCAST: YOUR TOP SOURCE FOR VIRTUAL PROGRAMMING

During the pandemic, our podcast became a crucial resource for us to share our virtual programs with members. We launched our CRE Executive Roundtable series for industry leaders to share their insights and offered frequent deep dives into our public policy, community investment, and leadership initiatives.


TRECcast is available on most major podcast platforms, including Apple Podcasts and Spotify.

# by the numbers **11.3K**

Total number of TRECcast podcast plays in 2020

## Young Guns

With close to 1,000 members, our Young Guns make up approximately half of The Real Estate Council's membership and are critical to our organization's work. This group of commercial real estate professionals age 35 and younger come together to build relationships, grow their careers, and make an impact on the social, political, and community issues that affect the City of Dallas.



### YOUNG GUNS ABOUT TOWN

Our Young Guns attended one About Town event in 2020: A tour of the AMLI Fountain Place development in Downtown Dallas on February 6.





### **BY THE NUMBERS**

913

Number of Young Guns members ctive with TREC in 2020 350+

Hours that Young Guns volunteered with TREC Community Investors



Pictured from left: TREC Chair Bill Cawley, Julie Saqueton of St. Philip's School and Community Center, and Young Guns Project Managers Patrick Henning (Brasfield & Gorrie) and Tara Harandi (GUIDE Architecture, LLC) following the Young Guns Project announcement at Casino Night.

### Young Guns


## BY THE NUMBERS \$57,770

During Casino Night, Young Guns members raised more than \$57,000 toward the group's annual community investment project. The 2020 project supported St. Philip's School and Community Center in constructing the We-Creation Innovation Center.


LEARN MORE ON PAGE 20

### YOUNG GUNS CASINO NIGHT

Date: March 5, 2020 Location: The Luminary Attendance: 500+









### **VIRTUAL PROGRAMS**

While they were unable to meet in person, our Young Guns held virtual conversations with Dallas Regional Chamber President and CEO Dale Petroskey and Kelvin Walker, CEO of the Dallas Citizens Council.

## Leadership Development

We believe in a leadership development continuum and consistently see active members advance their careers through the education, relationships, and experience gained through TREC. Whatever stage of your career, we have something to help you succeed.

### ALC CLASS OF 2020


Chair: Matt Ballard Vice Chair: Sarah Hinkley Kennington

Brandon Avedikian Eliza Bachhuber Beth Bankston Cody Canafax Clare Carona Brooke Donnelly David Eseke Eric Fleps Mike Galindo Matt Goyne Beth Groen Paul Howell Alex Layne Caroline Leary Parker McCormack

Macki McKim Benton Payne Jacob Price Nick Rahman Emily Ronck Jenny Schreiner Karch Schreiner W.B. Scroggin Lee Small Jordan Snyder Kristi Waddell Roger Waggoner Will Winkelmann Kurt Wobler Shan Zaidi









## by the numbers \$35,750

Amount that ALC class member Matt Goyne raised in FightNight raffle tickets, which set a new individual record Due to the pandemic, the 2020 Associate Leadership Council class [1] completed its program in 16 months, longest in ALC history. However, the class still completed its community investment requirements [2], connected in-person [3], and wrapped with its annual trip to Bonton Farms to feed the goats [4]. "The biggest compliment that I could give them is that they continued to show up with a smile on their face and participate in a class that didn't go the way they planned," says 2020 ALC Chair Matt Ballard.

### Leadership Development



JULIA BECKMAN Munsch Hardt Kopf & Harr, P.C.



Bank of America Merrill Lynch

### MENTORING DURING A PANDEMIC

The 2020 Mentorship cohort faced unprecedented challenges as most of their interactions were held virtually during the pandemic. "With so much uncertainty, the program gave me something consistent when most other programs and activities halted completely," said Julia Beckman, of Munsch Hardt Kopf & Harr, P.C., who was mentored by Yelda Tuz of Bank of America Merrill Lynch. "I believe the program is an important one in maximizing career growth and opening doors for new networking opportunities," Tuz said.



### LUNCH WITH ADMIRAL PATRICK WALSH

In early June, Leadership Alumni members met virtually with Admiral Patrick M. Walsh for a discussion on leading teams through times of crisis. Walsh, a Dallas native, spent 34 years in the United States Navy and most recently served as Commander of the U.S. Pacific Fleet, the largest naval force in the world. After retiring from the Navy in 2012, Walsh was named Senior Vice President at iSight Partners, a leading global provider in cyber threat intelligence and training for business leaders and organizations.

### **EXECUTIVE LEADERSHIP PROGRAM**

In late 2020, we introduced the revamped Executive Leadership Program, which is designed for seasoned commercial real estate professionals seeking to sharpen their leadership skills and explore the challenges they experience in guiding their teams and companies. Course topics include developing and honing personal strengths, creating a shared vision, building trust, managing changing environments, encouraging innovation, delivering results, and communicating authentically and consistently. The six-month program began in January 2021 with a nine-member class (pictured below) led by Kathy Tokerud of Human Dynamics Inc.

APRIL MILLER

AE Miller Management

JILL IBISON


Corgan

## by the numbers **1,202**

The number of members that have participated in a TREC leadership development program (as of December 31, 2020)

DREW SHIVLEY

**ME Engineers** 



CHRIS WOLFE Balfour Beatty Construction

JAYME SCHUTT

HKS

### 2020 Annual Report





LEFT: Developer Gary Hasty (far right) surveys the 10 affordable townhomes at 7839 Ferguson Road in East Dallas that his team with KAH Holdings completed in 2020 with loan funding from TREC Community Investors. He is pictured with (from left) Senior Director of Community Investment Felicia Pierson, Pastor Chris Simmons of Cornerstone Baptist Church, and TREC President and CEO Linda McMahon.

BELOW: Our Young Guns members got in the Halloween spirit for a special virtual costume party on October 29. They most certainly had the need, the need for speed.





ABOVE: A group of Forest District residents listen in on a community meeting about the Dallas Catalyst Project in March 2020.

### 2020 Annual Report



LEFT: A group of Young Guns members helps pick up trash in the Forest District as part of the MLK Clean Team initiative on January 18. The event was hosted by South Side Quarter Development Corporation and Rick Henry Imaging & Urban Specialists.

BELOW: TREC Chair Bill Cawley is presented with a 'Save the Pants' t-shirt during our final board meeting of the year as a hopeful sign that the pandemic's era of Zoom meetings from home would soon reach its end.





ABOVE: The Dallas Collaborative for Equitable Development real estate team supporting partner organization Builders of Hope Community Development Corporation visits the West Dallas-Census Tract 205 neighborhood in November 2020.

RIGHT: The Associate Leadership Council Class of 2020 attends a program day lecture.



PAC & Public Policy

### TREC POLICY VISION AND GUIDING PRINCIPLES

To achieve TREC's vision of a world class and livable North Texas region for all, TREC advocates for public policy priorities which promote long-term economic growth and vitality as well as quality of life across the region. We engage in policy issues which impact the commercial real estate industry and the public good in a significant way to Build the City You've Imagined.

### **PUBLIC POLICY PRIORITIES**

Development Process Improvement | Economic Development | Mobility and Transportation | Education Attainable Housing | Reasonable Land Use Regulation | Public Finance, Investment, and Taxes

### **BY THE NUMBERS**

610


Number of members engaged in TREC public policy initiatives

21

Number of local and state candidates that TREC PAC endorsed in 2020

### \$17,000

Amount provided to PAC-endorsed candidates







### TREC TALKS

Our TREC Talks event series kicked off with Dallas City Councilman Chad West [1] and continued with former DART President and Executive Director Gary Thomas [2], the city's Chief of Economic Development and Neighborhood Services Dr. Eric A. Johnson [3], and state Rep. Giovanni Capriglione [4].



### **PAC & Public Policy**

### EXPERTS WEIGH IN ON PANDEMIC RECOVERY

In addition to hosting monthly meetings with the region's top commercial real estate executives, we also hosted frequent virtual discussions on the city's preparedness to curb the spread of the coronavirus pandemic. Among the most noteworthy events were a special town hall conversation with Dallas County Judge Clay Jenkins (April 21) and a Public Policy Roundtable discussion with James Huffines of PlainsCapital Bank (June 15), who was a member of Gov. Greg Abbott's Strike Force to Open Texas.



CLAY JENKINS Dallas County Judge





JAMES ARMSTRONG Builders of Hope CDC



JOHN HILL Campaign Consultant



GLENN CALLISON Munsch Hardt Kopf & Harr, P.C.



SUZANNE SMITH Social Impact Architects

### WHAT TO KNOW ABOUT RUNNING FOR OFFICE

On June 30, we invited [from left] James Armstrong of Builders of Hope CDC, Glenn Callison of Munsch Hardt Kopf & Harr P.C., campaign consultant John Hill, and Suzanne Smith of Social Impact Architects to share their experiences of working on political campaigns and offer their advice to TREC members interested in running for office or getting involved in local politics. "It's so very important that you find a way to materialize the work and effort you put into running for office," Armstrong said. "Find a way to capitalize on the people that you've met. Find a way to benefit from your efforts in running."



For more than 30 years, TREC has made catalytic investments with more than 400 nonprofit organizations dedicated to transforming Dallas. In 2020, we united the former TREC Foundation and TREC Community Fund as TREC Community Investors to create equitable development that revitalizes the region's most underserved communities. Employing a place-based strategy that transforms a neighborhood block by block, Community Investors provides a combination of loans, equity-equivalent investments, and expert TREC-member technical assistance to work in a collective partnership with neighborhood leaders and community members.

### COMMUNITY INVESTORS



A group of TREC members from Brasfield & Gorrie assisted Cornerstone Baptist Church with a cleanup of a former church building in August 2020. The property is being reimagined as a new community gathering space for Forest District residents.

### CONNECT WITH TREC COMMUNITY INVESTORS

treccommunityinvestors.org | 214.692.3600 Phone 3100 McKinnon Street No. 1150 Dallas, TX 75201

@treccommunityinvestors **F** TREC Community Investors 0

### **BY THE NUMBERS** 790+

hours volunteered by TREC members toward community investment initiatives in 2020

### \$226,593

value of professional services volunteered by TREC members

### 295,000

value of grants received by **TREC Community Investors** 

### S1.1M

in loans deployed to community investment initiatives and real estate projects

### **Community Investment**





### EQUITABLE DEVELOPMENT **PLANS TAKE SHAPE**

In late January, we held a press briefing at Old Parkland to share with the Dallas community the equitable development report that resulted from the research our Community Driven Growth partnership conducted in 2019. The report detailed the need for more affordable and attainable housing, jobs and wealth creation opportunities, and community ownership and leadership initiatives in The Bottom, the Forest District, and West Dallas-Census Tract 205, three neighborhoods that are considered most vulnerable to rapid economic transition. The research and strategies within the report have guided the efforts of the ongoing Dallas Collaborative for Equitable Development (DCED) with partners TREC Community Investors, Dallas College, LiftFund and Texas Mezzanine Fund.

#### LEARN MORE ABOUT THE DCED ON PAGE 21.

### **REAL ESTATE 101 FOR NONPROFITS CLASS OF 2020**

**TIFFANY DENT** Changing A Legacy, Inc.

**CHARNELLA DERRY Beacon Hill Preparatory Institute** 

> **DANIELLE FORK** Youth180

MARGERTREE HOLMES **TEAROD ROBERTSON** St. Philip's School and Community Center

> **TAMMY JOHNSON Empowering the Masses**

HANSON LE Stars United Global Outreach

LIBBIE LEE Golden S.E.E.D.S. Foundation

**ROBERT T-RAY MANLEY** The Way Back House

JOHN NITARDY YMCA of Metropolitan Dallas

> **DERRICK NUTALL** Southfair CDC

**COY POITIER** FAWC Conservatory of Arts and Sciences

> **MARK PORTER** Harmony CDC

MICHELLE RAMIREZ Bryan's House

> **TRINA TERRELL** Heroes Foundation

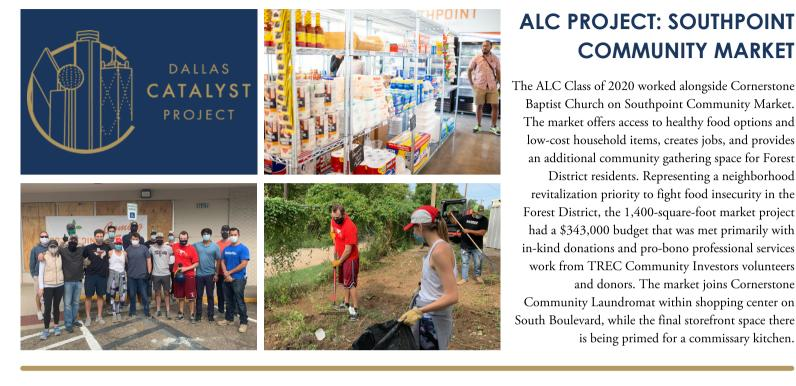
**STEPHANIE TREVINO** Lone Star Justice Alliance

THEA WALKER CTCDC/DCT LiveWell

**AELICIA WATSON** Redeemed Women

ALICE ZUCCARELLO The Well Community

### **Community Investment**





### YOUNG GUNS PROJECT: WECREATION INNOVATION CENTER

First announced during Casino Night on March 5, the 2020 Young Guns project was a partnership with St. Philip's School and Community Center to renovate a 2,700-square-foot building at 3016 Colonial Avenue into the WeCreation Innovation Center. The facility will serve as a meeting space for St. Philip's students, Forest District residents, and community organizations to solve their most complex challenges through collaboration, project-based learning, and human-centric design. Led by project managers Patrick Henning and Tara Harandi, the WeCreation Innovation Center received a \$57,700 grant from funds raised during Casino Night and a grand opening will take place in 2021.

### **OUR COMMUNITY PARTNERS**







### PROJECT WORK BEGINS ON THE DALLAS COLLABORATIVE FOR EQUITABLE DEVELOPMENT

Following the year-long Community Driven Growth initiative in 2019, which created a community-led equitable development plan for the Forest District, The Bottom, and West Dallas-Census Tract 205 neighborhoods, work began in earnest on the Dallas Collaborative For Equitable Development. We mobilized TREC member volunteers into teams, led by Aaron Echols of Frost Bank, that will support real estate projects for our partners in each neighborhood, which will focus primarily on the expansion of affordable housing and small business development. Community partner Dallas College established the Small Business and Community Growth Lab within the Bill J. Priest Center to offer workforce training and wealth creation programs for residents, and partners LiftFund and Texas Mezzanine Fund began offering low-cost lending and technical assistance for entrepreneurs based in the three neighborhoods.



### **Community Investment**

DALLAS COLLABORATIVE FOR EQUITABLE DEVELOPMENT

SUPPORTED BY JPMORGAN CHASE & CO.



We're better as a city and community when everybody has access to resources.

#### AARON ECHOLS, FROST BANK DCED REAL ESTATE COMMITTEE CHAIR (via TrecCast)

### TESTIMONIAL: DALLAS COLLEGE'S SHANEIKA FRAZIER ON DCED WORKFORCE DEVELOPMENT OUTREACH

"The challenge with the pandemic was community engagement because it's hard to build relationships through a computer. We've had to be real creative and I'm used to being boots on the ground. I'm completely reliant on our community organizations in these communities. There's no way I could get access to these residents without their help. I get to build upon the relationships they've already established in these communities and thank goodness the DCED has already done that work when they were collecting for the report because it was easy for me to blend myself in with the landscape and create those relationships." (via TRECcast)

### **OUR COMMUNITY PARTNERS**



DREAM IT. FUND IT.



Impact Investors

### CHAMPION'S CIRCLE

AT&T Inc. Bank of Texas NexBank SSB

#### CHAIRMAN'S CIRCLE

Compatriot Capital, Inc. JLL

#### PRESIDENT'S CIRCLE

CBRE Communities Foundation of Texas (via North Texas Giving Day) Crow Holdings Capital Partners, L.L.C Invesco Real Estate Munsch Hardt Kopf & Harr P.C. PUREPOINT Financial Stewart Title Turner Construction Company



In a year that forced us to react to undeniable adversity, The Real Estate Council remained focused and proactive to position itself to continue serving our community for years to come. That is TREC's legacy over these last 30 years and our greatest strength for the future – the dedication and resolve of our members and partners.

#### BILL CAWLEY, CAWLEY PARTNERS TREC CHAIR

### **Impact Investors**

### BENEFACTOR'S CIRCLE

42 Real Estate, LLC Balfour Beatty Construction Bank of America Merrill Lynch BBVA Compass Foundation Brasfield & Gorrie, LLC Cawley Partners Chief Partners LP Colliers International Corgan Deloitte. DPR Construction, Inc. EY Gensler GFF Granite Properties Grant Thornton Stream Realty Partners StreetLights Residential Texas Capital Bank Thackeray Partners Transwestern TRT Holdings, Inc. Wells Fargo Bank Winstead PC

### PATRON'S CIRCLE\*

42 Real Estate, LLC ARCO Murray Design Build Balfour Beatty Construction Bosma Healthcare Real Estate Brasfield & Gorrie, LLC Caddis Healthcare Real Estate Corgan DGB Glass DLR Group Stafflebach Fauxcades Imlach & Collins Brothers Jacob A. Price Jones Day Kimley-Horn Latitude Mike Galindo Munsch Hardt Kopf & Harr, P.C. Provident Realty Advisors, Inc. Providential Realty Partners Thackeray Partners The Retail Connection Whiting-Turner Contracting Co.





### Statement of activities for the period ending December 31, 2020

### The Real Estate Council, Inc.

		2020	 2019
Assets			
Cash and cash equivalents	\$	955,393	\$ 734,756
Accounts receivable, net		39,425	69,977
Due from related parties, net		239,498	720
Prepaid expenses		37,106	38,993
Fixed assets, net		68,596	 85,698
Total assets	\$	1,340,018	\$ 930,144
Liabilities and Net Assets			
Liabilities:			
Accounts payable and accrued expenses	\$	69,023	\$ 110,117
Deferred revenue		643,069	537,982
Note payable		190,079	 -
Total liabilities		902,171	648,099
Net assets:			
Without donor restrictions		437,847	 282,045
Total liabilities and net assets	\$	1,340,018	\$ 930,144
Total liabilities and net assets	\$	1,340,018	\$ 930,144
	\$	1,340,018 2020	\$ 930,144 2019
evenues and other support:		2020	 2019
evenues and other support: Membership dues	<u>\$</u> \$	2020 1,025,284	\$ 2019
evenues and other support: Membership dues Professional development programs, events and publications		2020	
evenues and other support: Membership dues Professional development programs, events and publications Management fee income		2020 1,025,284	 2019 1,154,300 361,905
evenues and other support: Membership dues Professional development programs, events and publications		2020 1,025,284 234,600	 2019 1,154,300 361,909 3,325
evenues and other support: Membership dues Professional development programs, events and publications Management fee income		2020 1,025,284 234,600 2,023	 2019 1,154,300
evenues and other support: Membership dues Professional development programs, events and publications Management fee income Other income		2020 1,025,284 234,600 2,023 22,876	 2019 1,154,300 361,905 3,325 19,723
evenues and other support: Membership dues Professional development programs, events and publications Management fee income Other income <b>Total revenues and other support</b>		2020 1,025,284 234,600 2,023 22,876 1,284,783	 2019 1,154,300 361,909 3,329 19,723 1,539,253
evenues and other support: Membership dues Professional development programs, events and publications Management fee income Other income <b>Total revenues and other support</b> kpenses: Membership services		2020 1,025,284 234,600 2,023 22,876 1,284,783 544,595	 2019 1,154,300 361,909 3,329 19,723 1,539,253 563,822
evenues and other support: Membership dues Professional development programs, events and publications Management fee income Other income <b>Total revenues and other support</b> kpenses: Membership services Leadership expenses		2020 1,025,284 234,600 2,023 22,876 1,284,783 544,595 249,458	 2019 1,154,300 361,909 3,322 19,723 1,539,253 563,822 340,732
evenues and other support: Membership dues Professional development programs, events and publications Management fee income Other income <b>Total revenues and other support</b> kpenses: Membership services Leadership expenses Program expenses		2020 1,025,284 234,600 2,023 22,876 1,284,783 544,595 249,458 144,110	 2019 1,154,300 361,909 3,329 19,723 1,539,253 563,822 340,732 223,290
evenues and other support: Membership dues Professional development programs, events and publications Management fee income Other income <b>Total revenues and other support</b> kpenses: Membership services Leadership expenses Program expenses Public policy		2020 1,025,284 234,600 2,023 22,876 1,284,783 544,595 249,458 144,110 102,210	 2019 1,154,300 361,909 3,329 19,722 1,539,253 563,822 340,732 223,290 194,202
evenues and other support: Membership dues Professional development programs, events and publications Management fee income Other income <b>Total revenues and other support</b> kpenses: Membership services Leadership expenses Program expenses		2020 1,025,284 234,600 2,023 22,876 1,284,783 544,595 249,458 144,110	 2019 1,154,300 361,903 3,323 19,723 1,539,253 563,823 340,733 223,299 194,207 91,212
evenues and other support: Membership dues Professional development programs, events and publications Management fee income Other income <b>Total revenues and other support</b> expenses: Membership services Leadership expenses Program expenses Public policy Management and administrative		2020 1,025,284 234,600 2,023 22,876 1,284,783 544,595 249,458 144,110 102,210 88,608	 2019 1,154,300 361,909 3,329 19,723 1,539,253 563,822 340,732 223,290 194,207 91,212 1,413,269
evenues and other support: Membership dues Professional development programs, events and publications Management fee income Other income Total revenues and other support kpenses: Membership services Leadership expenses Program expenses Public policy Management and administrative Total		2020 1,025,284 234,600 2,023 22,876 1,284,783 544,595 249,458 144,110 102,210 88,608 1,128,981	 2019 1,154,300 361,909 3,329 19,723 1,539,253

### **TREC Foundation**

				2020				2019	
	Wi	thout Donor	W	ith Donor		W	ithout Donor	With Donor	
	F	Restriction	Re	estriction	Total		Restriction	Restriction	Total
Revenues and other support:									
Contributions and grants	\$	35,445	\$	46,075	\$ 81,520	\$	117,358	\$ -	\$ 117,358
Proceeds from TREC special events (Note 1)		57,773		-	57,773		698,857	-	698,857
Program income		-		-	-		-	225,570	225,570
Program in-kind		460,107		-	460,107		334,929	-	334,929
Interest income		673		-	673		33	-	33
Investment income		507,741		-	507,741		815,853	-	815,853
Other income		10,620		-	10,620		-	-	-
Total revenues and other support		1,072,359		46,075	1,118,434		1,967,030	225,570	2,192,600
Net assets released from restrictions		46,075		(46,075)	-		225,570	(225,570)	-
Total		1,118,434		•	1,118,434		2,192,600	 - -	2,192,600
Expenses:									
Grants and program services		973,362		-	973,362		1,794,092	-	1,794,092
Management and administrative		21,528		-	21,528		22,926	-	22,926
Total expenses		994,890		-	994,890		1,817,018	 -	 1,817,018
Change in net assets		123,544			123,544		375,582	-	375,582
Net assets:									
Beginning of year		2,115,631		-	 2,115,631		1,740,049	 -	 1,740,049
End of year	\$	2,239,175	\$	-	\$ 2,239,175	\$	2,115,631	\$ -	\$ 2,115,631

	2020	2019
Assets		
Cash and cash equivalents	\$ -	\$ 865,543
Investments	2,426,703	1,918,963
Due from related parties, net	617,721	245,708
Prepaid assets	24,441	21,230
Fixed assets, net	 76,182	 95,543
Total assets	\$ 3,145,047	\$ 3,146,987
Liabilities and Net Assets		
Liabilities:		
Accounts payable and accrued expenses	\$ 32,612	\$ 24,698
Grants payable	860,107	1,006,658
Note payable	13,153	-
Total liabilities	 905,872	1,031,356
Net assets:		
Without donor restrictions	2,239,175	2,115,631
Total net assets	 2,239,175	 2,115,631
Total liabilites and net assets	\$ 3,145,047	\$ 3,146,987

### **Financials**

### TREC Community Fund

				20	)20			20	)19	
			۷	With Donor	With Donor			With Donor	With Donor	
	Wit	hout Donor	R	Restrictions	Restrictions		Without Donor	Restrictions	Restrictions	
	R	estrictions		-Other	—Loans	 Total	Restrictions	-Other	-Loans	Total
Revenues and other support:										
Grants and contributions	\$	165,739	\$	100,000	\$-	\$ 265,739	\$ 188,343	\$ 3,573,000	\$ 2,600,000	\$ 6,361,343
Loan revenue		117,988		-	-	117,988	104,607	-	-	104,607
In-kind revenue		144,679		-	-	144,679	65,360	-	-	65,360
Net assets released from restrictions		363,692		(363,692)	-	-	1,899,648	(1,899,648)	-	-
Total revenues and other support		792,098		(263,692)	-	528,406	2,257,958	1,673,352	2,600,000	6,531,310
Expenses:										
Programs		665,202		-	-	665,202	2,323,263	-	-	2,323,263
Fundraising		15,014		-	-	15,014	32,754	-	-	32,754
Management and administration		32,534		-	-	32,534	37,433	-	-	37,433
Total expenses		712,750		-	-	 712,750	2,393,450	-	-	2,393,450
Change in net assets		79,348		(263,692)		(184,344)	(135,492)	1,673,352	2,600,000	4,137,860
Net assets:										
Beginning of year		374,683		1,965,712	3,456,000	 5,796,395	510,175	292,360	856,000	1,658,535
End of year	\$	454,031	\$	1,702,020	\$ 3,456,000	\$ 5,612,051	\$ 374,683	\$ 1,965,712	\$ 3,456,000	\$ 5,796,395

		2020	2019
Assets			
Cash and cash equivalents	\$	4,312,474	\$ 4,275,965
Accounts receivable, net		2,415,375	2,522,250
Loans receivable, net		1,873,508	946,946
Prepaid expenses		31,795	14,542
Fixed assets, net		2,324	 961
Total assets	\$	8,635,476	\$ 7,760,664
Liabilities and Net Assets			
Liabilities:			
Accrued expenses	\$	19,876	\$ 1,405
Due to related parties, net		560,426	240
Grants payable		1,331,250	1,604,000
Notes payable		361,670	323,644
Lines of credit	-	750,203	34,980
Total liabilities		3,023,425	1,964,269
Net assets:			
Without donor restrictions	\$	454,031	374,683
With donor restrictions—loans		3,456,000	3,456,000
With donor restrictions—other		1,702,020	1,965,712
With donor restrictions		5,158,020	5,421,712
Total net assets		5,612,051	 5,796,395
Total liabilities and net assets	\$	8,635,476	\$ 7,760,664

### **TREC Special Events**

Net Assets Without Donor Restrictions		2020		2019
Net Assets without Donor Restrictions				
Operating revenues and other support:				
Special events	\$	260,423	\$	2,183,566
Special events in kind		13,561		243,324
Other income		750		1,292
Total revenues and other support		274,734		2,428,182
Expenses:				
Special programs		257,602		1,523,04
Fundraising		164,751		170,21
Program expenses—contributions to Foundation (Note 3)		57,774		698,85
Management and administrative		18,306		18,913
Total expenses		498,433		2,411,03
Change in net assets		(223,699)		17,14
Net assets without donor restriction at beginning of year		24,379		7,23
Net assets without donor restriction at end of year	¢	<i></i>	٠	04.07
	<u> </u>	<u>(199,320)</u> 2020	\$	24,379
	<u> </u>	<u>(199,320)</u> 2020	<u> </u>	24,37
Assets		2020		2019
Assets Cash and cash equivalents	\$		\$	2019 236,49
Assets Cash and cash equivalents Accounts receivable, net		2020 148,778 -		2019 236,49 15,20
Assets Cash and cash equivalents Accounts receivable, net		2020		2019 236,49 15,20
		2020 148,778 -		2019 236,49 15,200 30,673
Assets Cash and cash equivalents Accounts receivable, net Prepaid assets Total assets	\$	2020 148,778 - 178,729	\$	2019 236,49 15,200 30,673
Assets Cash and cash equivalents Accounts receivable, net Prepaid assets	\$	2020 148,778 - 178,729	\$	2019 236,49 15,200 30,673
Assets Cash and cash equivalents Accounts receivable, net Prepaid assets Total assets Liabilities and Net Assets	\$	2020 148,778 - 178,729	\$	
Assets Cash and cash equivalents Accounts receivable, net Prepaid assets Total assets Liabilities and Net Assets Liabilities:	\$	2020 148,778 - 178,729 327,507	\$	2019 236,49 15,200 30,673 282,369
Assets Cash and cash equivalents Accounts receivable, net Prepaid assets Total assets Liabilities and Net Assets Liabilities: Accounts payable and accrued expenses	\$	2020 148,778 - 178,729 327,507 19,548	\$	2019 236,49 15,200 30,673 282,369 1,802 246,188
Assets Cash and cash equivalents Accounts receivable, net Prepaid assets Total assets Liabilities and Net Assets Liabilities: Accounts payable and accrued expenses Due to related parties	\$	2020 148,778 - 178,729 327,507 19,548 295,891	\$	2019 236,49 15,20 30,67 282,36 1,80 246,18
Assets Cash and cash equivalents Accounts receivable, net Prepaid assets Total assets Liabilities and Net Assets Liabilities: Accounts payable and accrued expenses Due to related parties Deferred income	\$	2020 148,778 - 178,729 327,507 19,548 295,891 199,500	\$	2019 236,49 15,200 30,673 282,369 1,802 246,188 10,000
Assets Cash and cash equivalents Accounts receivable, net Prepaid assets Total assets Liabilities and Net Assets Liabilities: Accounts payable and accrued expenses Due to related parties Deferred income Note payable	\$	2020 148,778 - 178,729 327,507 327,507 19,548 295,891 199,500 11,888	\$	2019 236,49 15,200 30,673 282,369

